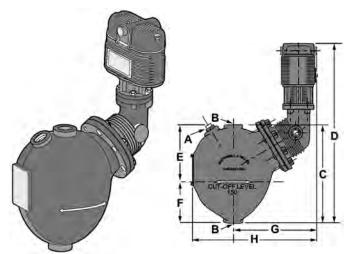
McDonnell-Miller 93, 94, 193 & 194 Controls

No. 93 and 94 Pictured Below



Rated to 150 psi steam

Dimensions for Model 93 and 94							
Α	В	С	D	E	F	G	Н
3/4 pipe	1 pipe	10-1/16	18%	4½	5-5/8	8-7/8	12-7/8

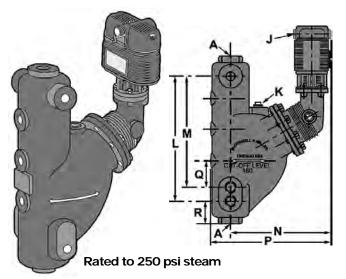
93 & 193 Cut-Off & Pump Control Features:

■ For high pressure steam boilers of any steaming capacity up to 150 psig. 1" pipe connections. ■ The standard No. 5 switch has two SPDT switches for operation at two different water levels. Manual re-set switch (5M) after low-water conditions available. ■ The No. 7B switch has one SPDT switch for low water cut-off or alarm; the proportional signal ensures a constant water line. Manual re-set switch (7BM) available. ■ The switch is isolated from steam cavity. ■ Maintains consistent water regardless of pressure. ■ Magnetic repulsion operation eliminates the need for a bellows assembly, ensuring dependable operation at the higher pressures encountered. ■ The 193 series has a built-in water column with tappings for gauge glass and tri-cocks.

Comple	Complete Model 93 and 193			
Model No.	Description	Order No.		
93	Cut-Off/Controller with No. 5 switch	MH1075		
93-M	No. 93 with Manual Reset 5M switch	MH1074		
93-7B	No. 93 with No. 7B switch	MH1076		
93-7B-M	No. 93 with Manual Reset 7BM switch	MH1077		
193	Cut-Off/Controller with No. 5 switch	MH1105K		
193-M	No. 193 with Manual Reset 5M switch	MH1105L		
193-7B	No. 193 with No. 7B switch	MH1105M		
193-7BM	No. 193 with Manual Reset 7BM switch	MH1105X		
193A	No. 193 with 1/2" gauge glass tappings	MH1105N		
193A-M	No. 193A with Manual Reset	MH1105P		
193A-7B	No. 193A with 7B Switch	MH1105R		
193A-7BM	No. 193A-7B with Manual Reset	MH1105S		
193B	No. 193 with 3/4" gauge glass tappings	MH1105T		
193BM	No. 193B with Manual Reset	MH1105U		
193B-7B	No. 193B with 7B Switch	MH1105V		
193B-7BM	No. 193-7B with Manual Reset	MH1105W		

Fax: 651.774.7156

No. 193 and 194 Pictured Below



Dimensions for Model 193 and 194							
Α	J	K	L	М	N	Р	Q
1 pipe	1/2 pipe	3/4 pipe	12¾	11½	1013/16	13	21/4

94 & 194 Cut-Off & Pump Control Features:

■ For high pressure steam boilers of any steaming capacity up to 250 psig. 1-1/4" pipe connections. ■ The standard No. 5 switch has two SPDT switches for operation at two different water levels. Manual re-set switch (5M) after low-water conditions available. ■ The No. 7B switch has one SPDT switch for low water cut-off or alarm; the proportional signal ensures a constant water line. Manual re-set switch (7BM) available. ■ The switch is isolated from steam cavity. ■ Maintains consistent water regardless of pressure. ■ Magnetic repulsion operation eliminates the need for a bellows assembly, ensuring dependable operation at the higher pressures encountered. ■ The 194 series has a built-in water column with tappings for gauge glass and tri-cocks.

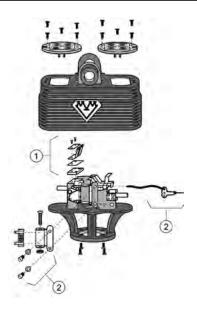
Complete Model 94 and 194			
Model No.	Description	Order No.	
94	Cut-Off/Controller with No. 5 switch	MH1080	
94-M	No. 94 with Manual Reset 5M switch	MH1079	
94-A	No. 94 with additional 1-1/4" tappings	MH1078	
94-AM	No. 94-A with Manual Reset	MH1082	
94-7B	No. 94 with No. 7B switch	MH1081	
94-7B-M	No. 94 with Manual Reset 7BM switch	MH1081A	
194	Cut-Off/Controller with No. 5 switch	MH1106	
194-M	No. 194 with Manual Reset 5M switch	MH1106A	
194-7B	No. 194 with No. 7B switch	MH1106B	
194-7BM	No. 194 with Manual Reset 7BM switch	MH1106C	
194-A	No. 194 with 1/2" gauge glass tappings	MH1106D	
194A-7B	No. 194-A with 7B switch	MH1106E	

Head Assemblies & Parts found on the following page.

McDonnell-Miller 93, 94, 193 & 194 Repair Parts







No. 7B Replacement Switch

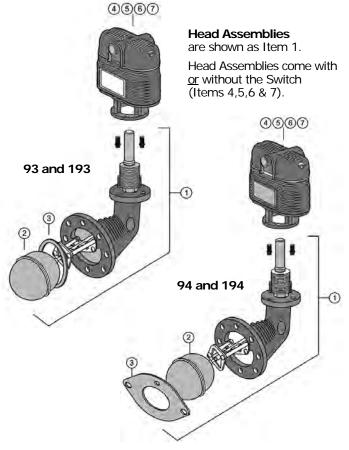
Switches & Repair Parts				
No.	No. 5 Switch and Parts			
1	Burner switch contact assembly	MI 1320		
2	Pump switch contact assembly	MI 1325		
	No. 5 switch complete, Automatic reset MI 1008			
	No. 5M (manual reset) switch complete MI 1008A			
No.	7B Switch and Par	ts		
1	Burner switch contact assembly	MI 1320		
2	Resistor Wire Assembly	MI 1009B		
No. 7B switch complete, Automatic Reset MI 1009		MI 1009		
	BM switch complete, al Reset	MI 1009A		

Rep	Repair Parts for 93, 94, 193 & 194			
Item	Description	Order No.		
Repa	ir Parts for 93 and 193			
1 & 4	Head Assembly, No. 5 switch	MI1130		
1	Head Assembly, less switch	MI1132		
1 & 6	Head Assembly, No. 7B switch	MI1131		
2	Float and gasket (item no. 3)	MI 1336		
3	Gasket	MI 1140		
4	No. 5 switch assembly	MI 1008		
5	No. 5M switch assembly	MI 1008A		
6	No. 7B switch assembly	MI 1009		
7	No. 7BM switch assembly	MI 1009A		
Repa	ir Parts for 94 and 194			
1 & 4	Head Assembly, No. 5 switch	MI1133		
1	Head Assembly, less switch	MI 1133A		
1 & 6	Head Assembly, No. 7B switch	MI 1134		
2	Float and gasket (item no. 3)	MI 1336		
3	Gasket	MI 1125		
4	No. 5 switch assembly	MI 1008		
5	No. 5M switch assembly	MI 1008A		
6	No. 7B switch assembly	MI 1009		
7	No. 7BM switch assembly	MI 1009A		

No. 5 and 7B switches automatically re-set after a low-water condition.

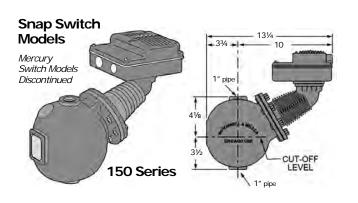
No. 5M and 7BM need to be manually re-set after a low-water condition.

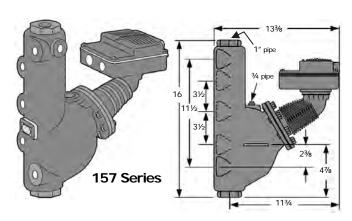
Repair Parts for 93, 94, 193 and 194



Local Phone: 651.774.5985

McDonnell-Miller 150 & 157 Cut-Off/Pump Control





Complete Model 150, 157 and Head Mechanisms					
Model No.	Description	Complete Order No.	Head Assembly Only		
150S	Cut-Off/Pump Controller	MH1095	MI 1145		
150S-M	150S With manual reset	MH1097	MI 1147		
150S-MD	150S with Maximum Differential — Prevents nuisance burner shutdown	MH1096	MI 1147A		
150S-M-MD	150S-MD with manual reset	MH1094A	MI1147B		
157S	150S with built-in water column	MH1100	MI 1145		
157S-M	157S with manual reset	MH1102	MI 1147		
157S-MD	157S with Maximum Differential — Prevents nuisance burner shutdown	MH1103	MI 1147A		
157S-M-MD	157S-MD with manual reset	MH1099B	MI1147B		
157S-RBP-MD	157S-MD w/integral sensing probes	MH1104	*MI 1147A		
158-S	150S with 2 SPDT switches	MH1105D	MI1148B		
158-S-M	150S with manual reset	MH1099B	MI1148C		
159-S	150S with 2 SPST switches	MH1105F	MI1149B		

Features of 150 and 157 Snap-Switch Models

Mercury switch models are no longer available for

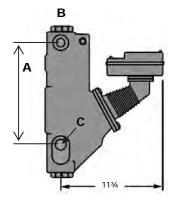
- Mercury switch models are no longer available for sale as of April 7, 2007 due to "hazardous material" classification.
- For steam boilers any steaming capacity in low or high pressures.
- 157 models have a built-in water column.
- Units with Snap Switches are Mercury Free! The snap switch replaces the old, hazardous material mercury switches.
- Units with Manual Reset need to be "manually reset" to an operational condition after a low-water condition shuts down burner.
- Max. steam operating pressure, 150 psi.

Head Assembly

Convert your old mercury models into Snap-Switch Models. Simply replace the head mechanism!



 $[\]mbox{\ensuremath{^{\star}}}\mbox{Order}$ the integral sensing electrode probes separately on the following page.



Fax: 651.774.7156

157R & 157RL side-mount gage glass tappings

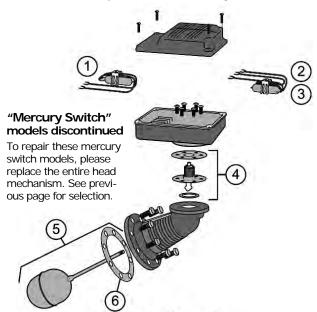
Gauge glass tappings are located on the side of the body on both the 157R and 157RL.

Tapping Sizes and "A" for Series 157

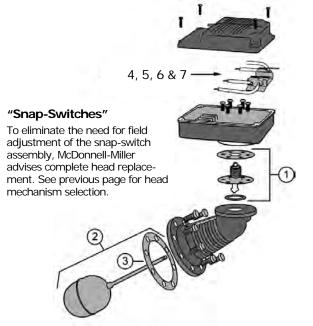
Product No.	157	157A	157RL
A Dimension	111/2"	111/2"	12¾"
B Equalizing tappings	1" npt	11/4" npt	1¼" npt
C Gauge glass & tri-cock tappings	½" npt	¾" npt	½" npt

McDonnell-Miller 150 & 157 Repair Parts

No. 150 & 157 Repair Parts — Mercury Switches

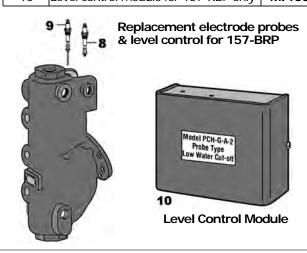


No. 150S & 157S Repair Parts — Snap Switches



Repair Parts for 150 & 157 Mercury Switch			
Part No.	*Mercury Discontinued 04/07/07	Order No.	
1	Mercury switch, 2-wire		
2	Mercury switch, 3-wire	No longer available.	
3	Mercury switch, 3-wire, manual reset	avallable.	
4	Bellows assembly	MI 1360	
5	Float & rod assembly (includes gasket)	MI 1355	
6	Head Gasket	MI 1140	
Head Mechanisms on preceding page			

Head Mechanisms on preceding page			
Repair Electrodes for the 157-BRP			
8	Short electrode for 157-RBP only	MI 1176A	
9	Long electrode for 157-RBP only	MI 1176	
10	Level control module for 157-RBP only	MI 1530	



Repair Parts for 150S & 157S Snap Switch Part Order Description No. No. MI 1360 1 Bellows assembly Float & rod assembly (includes gasket) MI 1355 2 Head Gasket (8-hole bolt gasket) 3 MI 1140 4 Snap switch for 150S MI 1376 MI 1377A Snap switch for 150S-MD Not shown 5 Snap switch for 150S-M styles *N/A MI 1378 6 Snap switch for 158S styles 7 Snap switch for 158S-M styles 310469 Snap switch for 159S Not shown MI 1378B

Replacement Snap Switches

